


1 (3) 26.7.2022

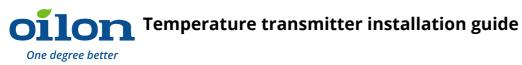
## Mechanical installation

First step is to build the attachment part.




Next take out the new PR 5335A transmitter





2 (3) 26.7.2022



Frame sizes 300 - 700



After the mechanical installation, perform the electrical connection according to the attached circuit diagram (EL001652)

